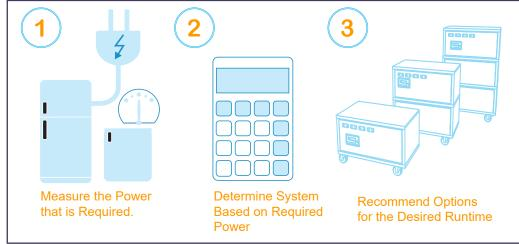
MOBILE SYSTEMS

REASSURANCE - MD & MCS Series

Modular Cabinet Design Offers a Customizable Solution:





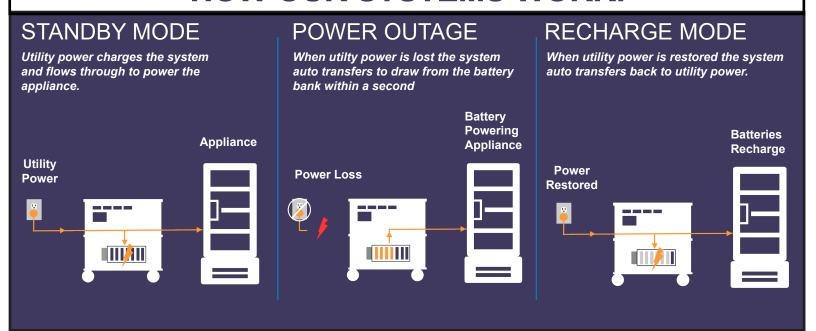
Applications:

- -80° Freezers
- Vaccine Refrigerators
- Fume Hoods
- Sensitive Lab Equipmennt
- Operating Room Equipment
- Incubators
- Histology Equipment
- Imaging Equipment
- Mission Critical Medical Devices

Features:

- Internal Transfer Switch
- 4 Duplex Outlets
- Digital Control LCD Screen
- 2 Year Warranty
- 4 Year Prorated Battery Warrranty
- Space Saving Design
- No Ventilation Necessary
- No Exaust or Fumes
- Automatic Transfer (less than 1 sec)
- 10' 12 Gauge Power Cord

HOW OUR SYSTEMS WORK:



MOBILE SYSTEMS

REASSURANCE MD & MCS Series

Model Nur	mbers	Watts	Surge Watts	KWH	Waveform	Height (In)	Weight (lbs)	Cart Size
	MCS1210T	1200	2400	1.2	Modified	17.75	155	1 Tier
	MCS1220T	1200	2400	2.4	Modified	17.75	230	1 Tier
	MCS1230T	1200	2400	3.6	Modified	17.15	330	1 Tier
	MCS1240T	1200	2400	4.8	Modified	29.75	410	2 Tier
MD2020V	MCS2020V	2000	4000	2.4	Modified	29.75	285	2 Tier
MD2030V	MCS2030V	2000	4000	3.6	Modified	29.75	360	2 Tier
MD2040V	MCS2040V	2000	4000	4.8	Modified	29.75	435	2 Tier
MD2060V	MCS2060V	2000	4000	7.2	Modified	42.25	615	3 Tier
MD2080V	MCS2080V	2000	4000	9.6	Modified	42.25	765	3 Tier
MD3020V	MCS3020V	3000	6000	2.4	Modified	29.75	295	2 Tier
MD3030V	MCS3030V	3000	6000	3.6	Modified	29.75	370	2 Tier
MD3040V	MCS3040V	3000	6000	4.8	Modified	29.75	435	2 Tier
MD3060V	MCS3060V	3000	6000	7.2	Modified	42.25	615	3 Tier
MD3080V	MCS3080V	3000	6000	9.6	Modified	42.25	765	3 Tier
MD4020MS	MCS4020MS	4000	8000	2.4	Pure	29.75	285	2 Tier
MD4060MS	MCS4060MS	4000	8000	7.2	Pure	42.25	615	3 Tier
MD4440MS	MCS4440MS	4400	8800	4.8	Pure	29.75	435	2 Tier
MD4480MS	MCS4480MS	4400	8800	9.6	Pure	42.25	765	3 Tier

Note: MD and MCS models are the same configuration. MCS models support cold storage appliances, MD models are for all other applications.

12 gauge 10' Detachable Power Cord Included (10 Gauge for 30 amp applications)

System Wattage		Input Circuit Size (Amps)	NEMA Number	
1200	120	15 A	5 -15	
2000	120	15 A	5-15	
3000	120	20 A	5-20	•
4000	120 or 240	20 A or 30 A	5-20 or L5-30	
4400	120 or 240	20 A or 30 A	5-20 or L5-30	

4000 & 4400 Watt systems come standard 20 amp. If 30 amp is required, specify with your order.

Notes: All systems are Standard 120 Volts any 240 Volts systems will need specified with the order.

All systems being supplied with 208 volts will require an isolation transformer: C1F005GES

Heat Output: Full Bulk Charge Mode: 1450 BTU per hr

Inverting @ Full Rated Wattage: 2250 BTU per hr

Inverting @ 0 Watts: 85 BTU per hr

OTHER OPTIONS:



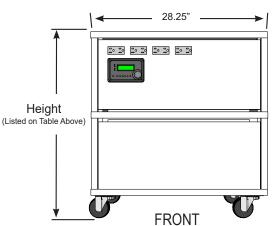
Power Outage Alert:

The optional power outage alert system calls you when a power outage occurs. This feature offers you peace of mind and better control when dealing with power failures.



Battery Monitor Kit:

The optional battery monitor kit enables you to remotely monitor the battery during a power outage via the internet, by offering an estimated runtime based upon the rate of discharge.



UNIT DIMENSIONS

